


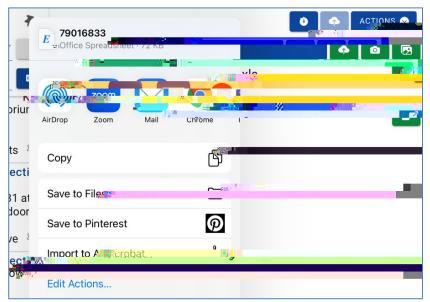


WORKTASKS: ACCESS AND ADD PHOTOS AND DOCUMENTS



Upon tapping, you will be able to view the Photos and Documents associate d with the selecte d Work Task.





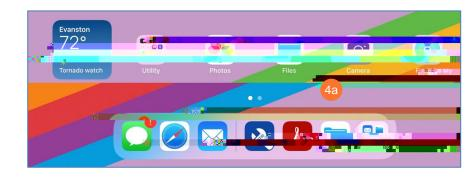


WORKTASKS: ACCESS AND ADD PHOTOS AND DOCUMENTS

DIRECTIONS

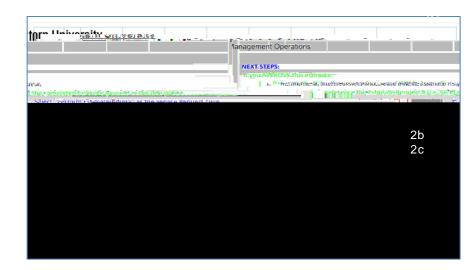


Navigate to your iPad home page:



Tap on the File Name to open







WORKTASKS: ACCESS AND ADD PHOTOS AND DOCUMENTS

DIRECTIONS



If you wish to ADD or Upload a photo or document, there are three ways to do so.

Tap the Upload butto n to add a new file

Upon tapping, the File Upload pop-up will appear.

Tap the Click here option in the grey box.

Select the Choose File option

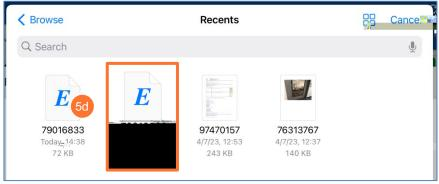
Select the file name

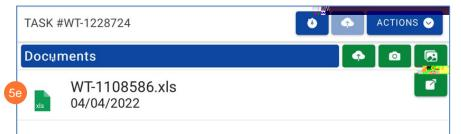
The file will automatically appear on the documents tab











WORKTASKS: ACCESS AND ADD PHOTOS AND DOC9 Tw 0.8dQl0.943

